













Geometry Solutions: Design and Play Mini-Golf

TeachEngineering

Simulation

Learn the geometric relationships by solving real mini putt examples on paper and then using putters and golf balls to experiment.

Suggested Learning					
Time	3 : 15	Cost	0.00		
PreRequisites					
Requirements					
Skills					
		Focus	Level	Standard	Points
	Applied Science			NGSS	6
	Written Communication			CC	3
	Mathematics			CC	3
	Team Building				4
Total Skill Points					16
Knowledge Gain					
Use geometric tools, such as protractors, to measure and draw angles. Solve for unknown angles of triangles and reflections.					
Resource Link					
https://www.teachengineering.org/activities/view/cub_geotools_lesson01_activity1					

Skills Label™

Patent 11587190

www.skillslabel.com

[Go to Label Webpage](#)